

KNB-48-2SG

STAINLESS STEEL BACK BARS

All-stainless steel construction, Heavy-duty refrigeration system that delivers reliable and efficient cold storage with superior quality.











KEY FEATURES

• Strong & Durable Cabinet Finish

Heavy duty stainless steel finished top. Exterior: SS430 , Interior: SS445NF, Door: Solid (urethane) + Pair glass

- Insulated PE coated sturdy wire shelves
- High Density Polyurethane Insulation

Foamed in place high density polyurethane insulation used throughout the cabinet

User Friendly Features

Side mount compressor provides space-efficient front breathing system

Automatic evaporation & defrost system

Transparent glass door for clear product display Cabinet design to accommodate for all types of cans and bottles

Sturdy and easy grip handles and Doors that open effortlessly

Magnetic door gasket provides ease of removal for cleaning or replacement

- Efficient and Economical Work Space for Tight Work place
- Enhanced Airflow Hold Product Temperature 32°F~41°F (0°C~5°C)

Modern Shaped Glass Door

Energy saving LED lights Transparent glass door for excellent product display

•Available with 3",4" or 5" diameter casters (Optional)



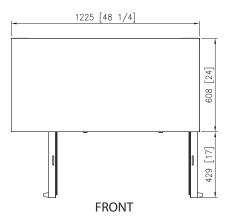


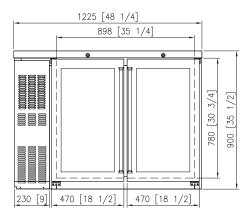
KNB-48-2SG

STAINLESS STEEL BACK BARS

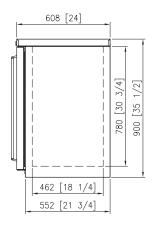
PRODUCT VIEWS

TOP





SIDE



* External dimensions do not include caster height - casters are optional

TECHNICAL SPECIFICATIONS

Exterior Dimensions			Interior Dimensions		
W:	48 1/4" (1225 mm)		W:	35 1/4" (895 mm)	
D:	23 7/8" (608 mm)		D:	18 1/4" (464 mm)	
H:	35 3/8" (900 mm)		H:	30 3/4" (781 mm)	
Interior Capacity Can			Bottle		
11.6 Cu Ft 328 L		714		336	
Doors		Material	Shelve	25	
2 Swing Doors		Glass	4		
Exterior Material			Stainless Steel		
Interio	r Material		Stainless Steel		
Illumination			LED		

REFRIGERATION PERFORMANCE

Refrigerant					
R290					
Compressor Power					
3/8 HP					
Thermostat default setting	32°F~41°F (0°C~5°C))				

ELECTRICAL

Power Supply	Amps					
115V/60Hz	3.5 A					
Plug Type						

NEMA 5-15P

LOGISTICS

Unit Weight	Shipping Dimensions	
198 lb (90 kg)	W:	52 1/4" (1327 mm)
Shipping Weight	D:	28 3/4" (730 mm)
212 lb (96 kg)	H:	41.0" (1041 mm)